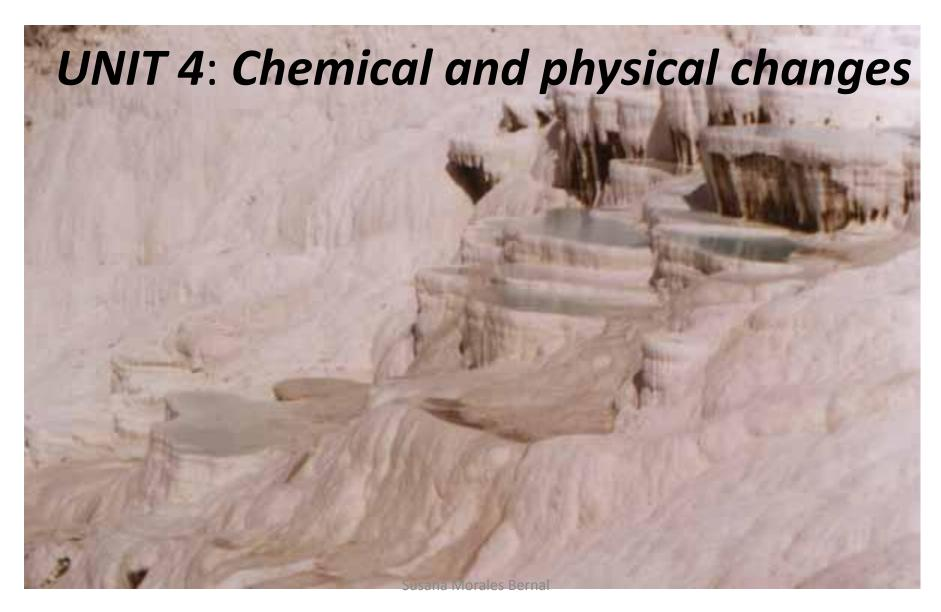
#### 1º ESO



#### **Objectives**

- 1. To know the basic characteristics of chemical reactions.
- 2. To know the differences between physical changes and chemical changes.
- 3. To know how to classify processes as chemical or physical changes according to wether characteristic properties of the substances vary or not.
- 4. To know the concepts of simple substance and compound.
- 5. To know of what the processes of thermal decomposition and electrolysis consist.
- 6. To be able to identify a simple substance or a compound according to wether it decomposes or not.
- 7. To know the hypotheses of the atomic theory.
- 8. To know what is a symbol and the meaning of a formula.
- 9. To know the name and the symbols of the most common elements.
- 10. To know the theoretical concept of chemical reaction.
- 11. To know the basic physical and chemical properties of hydrogen, oxygen and carbon dioxide.
- 12. To know how to recognize hydrogen, oxygen and carbon dioxide in a laboratory.
- 13. To know the characteristics of combustion reactions.
- 14. To draw molecular diagrams of substances from the knowledge of its formulas and their state of aggregation.
- 15. To draw atomic-molecular diagrams that represent a chemical reaction.
- 16. To differentiate between the observed facts and the theoretical explanations for them.

  Susana Morales Bernal

#### Physical changes and chemical changes

Matter can undergo transformations that can be physical or chemical




Physical changes: those in which the substances continue being the same ones

The changes of state and the processes of dissolution of the substances are physical changes

Chemical changes: those in which the substances that there are at the beginning disappear and in their place appear new ones

The chemical changes are called chemical reactions



The combustions are chemical changes

Susana Morales Bernal

#### Recognition of a chemical reaction

#### What happens when a chemical reaction occurs?

We say that a change that has happened to the matter is a chemical transformation or chemical reaction if substances disappear and new ones appear.

In order to verify if the obtained substances are the same as those at first we must analyze the characteristic properties. If the values of the characteristic properties are different, it is a chemical change. In another words, in a chemical reaction, the composition of the substance changes.

$$H_2(g) + O_2(g) \rightarrow H_2O(I)$$

The substances produced during chemical changes cannot easily change back into the original substances however in physical changes, the substances produced are easily reversed

We represent a chemical reaction by means of a chemical equation. On the left we write the initial substances, which are called reactants, and on the right the final substances, called products. Next to the formula of each substance we write, between parenthesis, the aggregation state.

Susana Morales Bernal

#### Signs of chemical changes

The following can indicate that a chemical change has taken place, although this evidence is not conclusive:

- ☐ Change of colour (for example, iron rusts)
- Change in temperature or energy, such as the production or loss of heat.
- Change of form (for example, burning paper).
- □ Light, heat, or sound is given off.
- ☐ Formation of gases, often appearing as bubbles.
- ☐ Formation of precipitate (insoluble solid).
- The decomposition of organic matter (for example, rotting food).









#### **Decomposition of substances**

When we warm a substance up and it disappears and new ones appear, it is a chemical reaction called thermal decomposition.

When we pass an electrical current through a substance and this one disappears and other new ones appear, is a chemical reaction called electrical decomposition or simply, electrolysis.

In most of the occasions in which we warm a substance up or we made to pass an electrical current through a substance, this one disappears and other new ones appear, In few substances, however, even though a current electrical passes through them or they are warmed up at very high temperatures, these substances continue being the same ones.

#### Compounds and simple substances

We saw in the previous unit that:

**Simple substance**: is that which does not disappear and does not give rise to other different ones by heating or electrolysis.

**Compound substance**: is which disappears and gives rise to other different ones by heating or electrolysis.

#### Sugar, water, sodium chloride and calcium carbonate are compounds

Water, for example, decomposes into hydrogen and oxygen when exposed to an electric current.

$$H_2O \xrightarrow{\text{Electrolysis}} H_2 + O_2$$

A common agent of decomposition in chemistry is heat, for example, calcium carbonate decomposes into calcium oxide and carbon dioxide when exposed to heat.

$$CaCO_3 \xrightarrow{Heating} CaO + CO_2$$

Mercury, oxygen, helium and gold are simple substances

$$O_2$$
 Electrolysis  $O_2$  Susana Morales Bernal  $O_2$  Heating  $O_2$ 

# Hypothesis of the molecular atomic theory of Dalton

The molecules of the substances are formed by other smaller particles called atoms

In order to explain the structure of the substances that exist in the nature, the scientists suppose that 90 atom classes exist. We call each type of atom an element (to each atom class).

When a substance is a simple substance, all the atoms that form their molecules are equal. When a substance is a compound, their molecules are formed by at least two atom classes.

#### **Elements and formulas**

Each element is represented by a symbol, that is a capital letter, or two letters, the first capital letter and the second a lowercase letter

In order to represent the substances, we use formulas. In the formulas, we write the symbols of the atoms that form the molecule and numbers like subscripts that they indicate how many atoms of that class there are in each molecule.

Substance Name and formula	Meaning of the formula	Drawing of the molecule
Iron, Fe	The iron molecules are formed by an iron atom	
Oxygen, O <sub>2</sub>	The oxygen molecules are formed by two oxygen atoms	
Carbon dioxide, CO <sub>2</sub>	The carbon dioxide molecules are formed by the union of a carbon atom and two oxygen atoms	
Water, H <sub>2</sub> O	The water molecules are formed by the union of an oxygen atom and two hydrogen atoms Susana Morales Bernal	

# Classification of some substances as simple or compound knowing their formulas

Substance Name and formula	Type of atoms	Simple substance or compound
Mercury, Hg	One type: Hg	Simple substance
Sugar, C <sub>12</sub> H <sub>22</sub> O <sub>11</sub>	Three types: C, H y O	Compound
Sodium chloride, NaCl	Two types: Na y Cl	Compound
Oxygen, O <sub>2</sub>	One type: O	Simple substance
Water, H <sub>2</sub> O	Two types: H y O	Compound
Butane, C <sub>4</sub> H <sub>10</sub>	Two types: C y H	Compound
Calcium oxide, CaO	Two types: Ca y O	Compound
Helium, He	One type: He	Simple substance

#### Don't be confused about this

Atoms and molecules are concepts that the scientists invent to explain the properties of the substances. Atoms and molecules have not properties.

The gold atom is not solid, neither liquid, has not melting point, has not color. The scientists only assign them properties like the mass, the volume or the movement.

A substance such as gold is something observable, formed by many atoms of gold, solid at room temperature and with a high melting point.



Gold earrings

Simple substance: gold

Gold atom

#### Don't be confused about this

It is not the same simple substance that element.

It is easy to confuse them because the name of the simple substance agrees with the name of the atom class. Element is the representation of each type of atom.

An element has not properties, a simple substance has them.

#### A model to explain the chemical reactions

In physical changes, molecules do not change because substances continue being the same ones.

The molecular kinetic theory explains the physical changes supposing that molecules move more or less quickly and they come close together or move away.

In chemical reactions, molecules change because some substances disappear and other new ones appear.

The molecular kinetic theory explains chemical changes supposing that molecules break when they hit to each other and the resulting atoms combine forming other molecules.

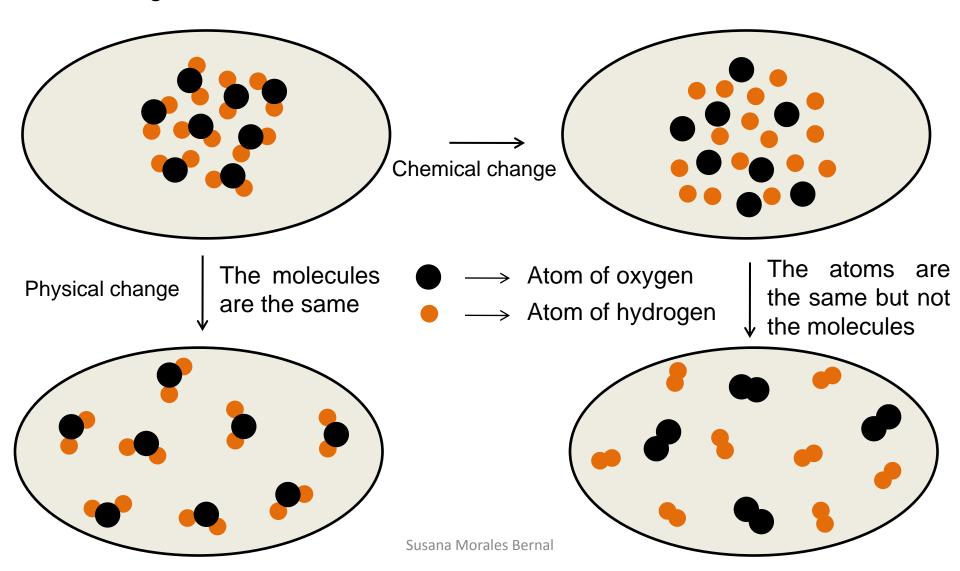
Molecules are made of atoms of different elements that are held together by chemical bonds. In chemical reactions, molecules change by breaking and forming **chemical** bonds.

The molecules break if they fulfill the following conditions:

- > That the shock is sufficiently strong
- That the shock takes place with the suitable direction
  Susana Morales Bernal

#### Representation of chemical reactions

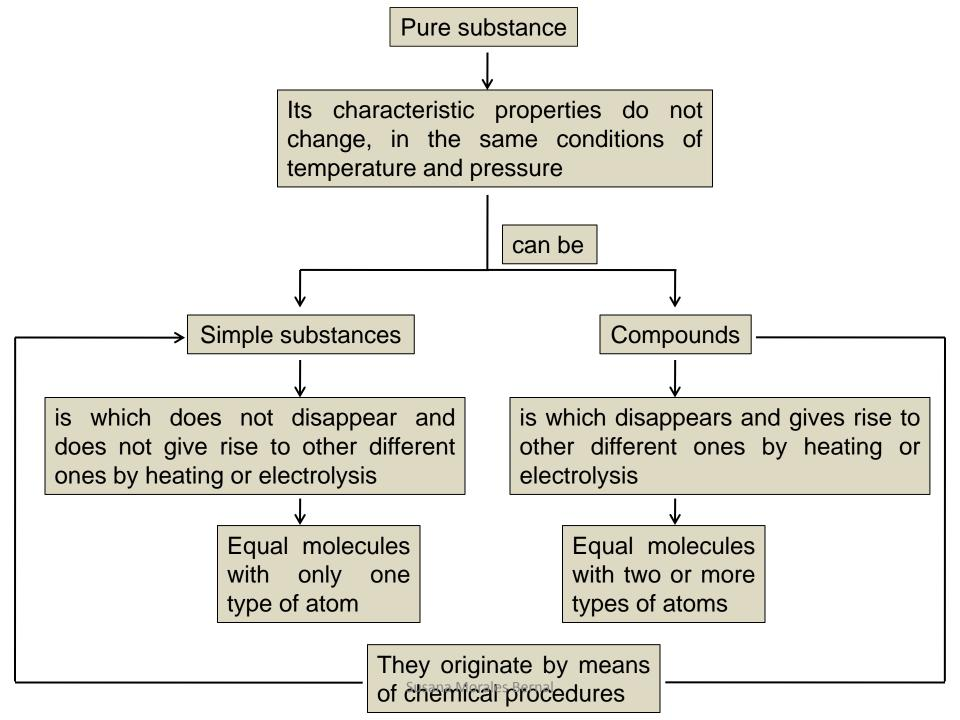
In this activity animations will represent what happens to the bonds between the atoms during a chemical reaction.



# Characteristics properties of some gases as: oxygen, hydrogen and carbon dioxide

	Melting point (°C)  -219  Boiling point (°C)  -183		Density (g/L)	Chemistry property
Oxygen			1,43	It is necessary for the combustion of the substances.
Hydrogen	-259	-253	0,09	It burns in the presence of oxygen forming water.
Carbon dioxide	The solid sublimes directly to a gas above -78 °C		1,96	It is obtained in the combustions and in the breathing.

	How can we recognize it?
Oxygen	If we have a container with oxygen and we introduce a wood piece burning weakly, we observe that the flame is intensified and the wood piece burns more quickly
Hydrogen	If we put an ignited match into a container with hydrogen, when the hydrogen makes contact with the oxygen of the air, it explodes and it forms water
Carbon dioxide	If we have a container with carbon dioxide and we introduce any burning mass, it is extinguished immediately.  If we make carbon dioxide bubble through a dissolution of calcium hidroxide in water, the dissolution becomes cloudy quickly because a new substance forms, insoluble in water, of white colour, called calcium carbonate.



Classify the following processes as physical or chemical transformations. Explain your answer.

- A. We cook an egg for three minutes.
- B. We compress the air that there is within a syringe.
- C. We burn wood to warm us up.
- D. We tear up a piece of paper.
- E. Digestion of food.
- F. We dissolve a spoon of salt in a beaker of water.
- G. We burn a small piece of torn up paper.
- H. We pour a small amount of the salt water into another beaker and heat it until the water vaporizes and the salt appears.
- I. The bodywork oxidizes.
- J. We cut a copper wire
- K. A perfume bottle evaporates.
- L. We mix water and sugar.
- M. Old leaves decompose.
- N. We paint wood.
- O. Ice melts.

We know that the liquid contained in a glass is a pure substance whose density is  $0.9~\rm g/cm^3$ . We warm it up and we let it cool verifying that the density is now of  $1~\rm g/cm^3$ 

A. Is the obtained liquid the same substance of the beginning? Why?

B. Is a physical or chemical change? Why?

Draw a molecule of the following substances knowing the formula.

Substance	Drawing
Mercury, Hg	
Carbon monoxide, CO	
Sodium chloride, NaCl	
Hydrogen, H <sub>2</sub>	
Copper sulphate, CuSO <sub>4</sub>	
Butane, C <sub>4</sub> H <sub>10</sub>	
Calcium oxide, CaO	
Helium, He	
Ammonia, NH <sub>3</sub>	
Methane, CH <sub>4</sub>	
Nitrogen, N <sub>2</sub>	
Ethanol, C <sub>2</sub> H <sub>6</sub> O Susana Mo	rales Bernal

Indicate the formula of the following substances from the drawing of one of its molecules.

Ca O O Hg O CI O C O S O H O P

MOLECULE	FORMULA
000	
••••	
00000	
Susana Mo	rales Bernal

The following two diagrams show a molecule of a simple substance and a molecule of a compound.

A. •••

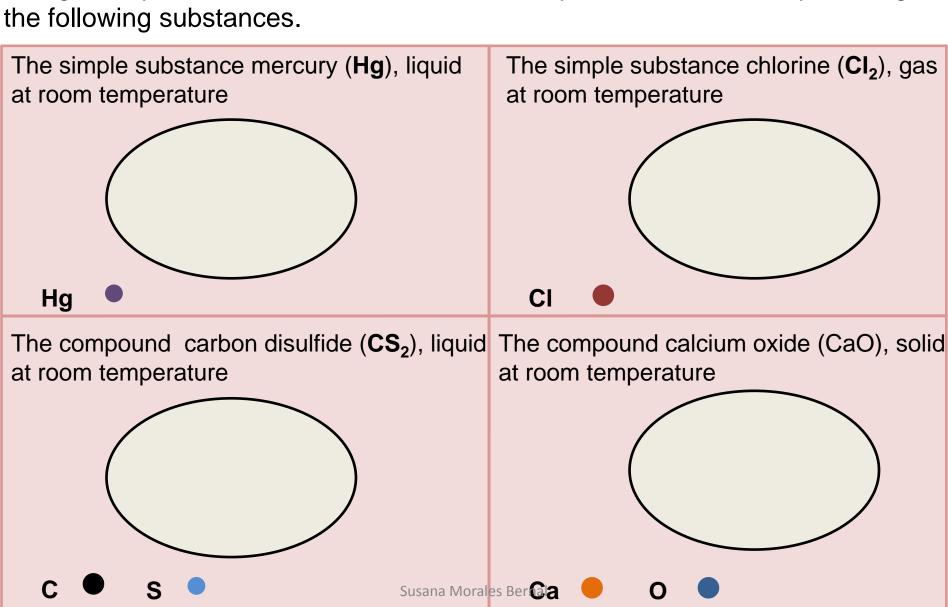


- 1. The diagram A shows ...... because there is more than one type of ......
- 2. The diagram B shows ...... because there is one type of .....

Indicate if the following substances are simple substances or compounds. Explain your answer.

Substance	Simple or compound
Mercury, Hg	
Carbon monoxide, CO	
Sodium chloride, NaCl	
Hydrogen, H <sub>2</sub>	
Copper sulphate, CuSO <sub>4</sub>	
Butane, C <sub>4</sub> H <sub>10</sub>	
Calcium oxide, CaO	
Helium, He	
Ammonia, NH <sub>3</sub>	
Methane, CH <sub>4</sub>	
Nitrogen, N <sub>2</sub>	
Ethanol, C <sub>2</sub> H <sub>6</sub> O Susana M	orales Bernal

Using the symbols that are indicated, draw in your notebook how you imagine

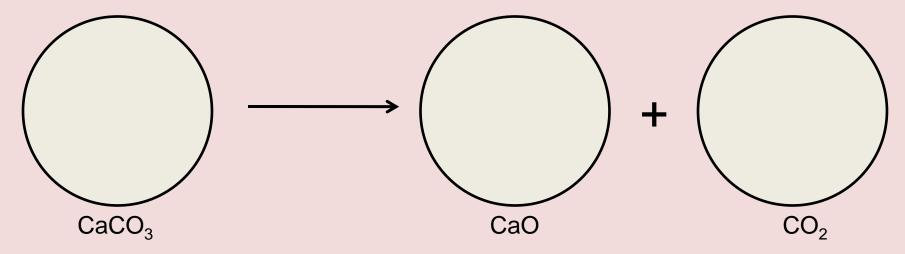


#### Are the following phrases true or false?

- A. In a chemical reaction, the molecules of the reactants do not change but they mix with each other.
- B. In a chemical reaction, the molecules of the reactants disappear and they do not become anything.
- C.In a chemical reaction, the molecules of the reactants continue being the same ones but in another state.
- D. In a chemical reaction, the molecules of the reactants disappear and other new ones appear.

The calcium carbonate  $(CaCO_3)$ , is a solid substance at room temperature. If we warm it up sufficiently, it disappears and it gives rise to two substances, the calcium oxide (CaO), that is solid at room temperature and the carbon dioxide  $(CO_2)$  that is gas at that temperature.

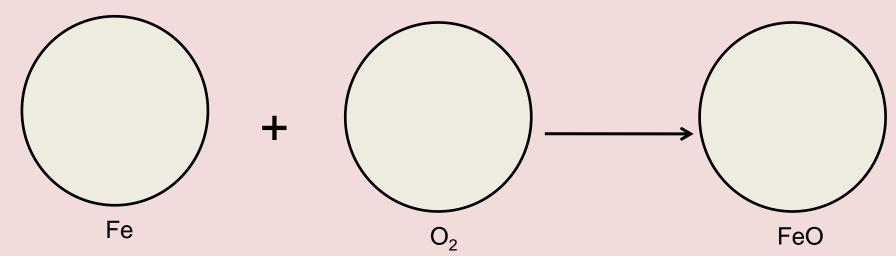
A. Draw how you imagine what it happens to the molecules in that process.



- B. Is a physical or chemical change? Explain your answer.
- C. Is a simple substance or a compound? Explain the answer with arguments based on the molecular atomic theory.

Iron (Fe) is a solid substance at room temperature, which can react with the oxygen  $(O_2)$ , substance that appears in gaseous state at room temperature, to make iron oxide (FeO), solid substance at room temperature.

A. Draw how you imagine the molecular atomic structure of the iron and the oxygen before the reaction and formed iron oxide.



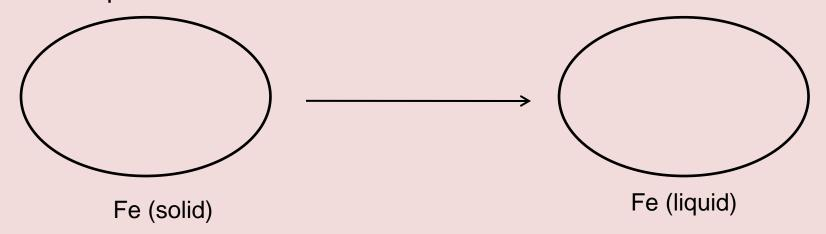
- B. How is possible that we obtain a solid substance from a solid substance and another one gaseous?
- C. If we write the chemical reaction of the previous process of the following form:

Fe + 
$$O_2$$
  $\longrightarrow$  FeC

Is this correct? Explain your answer.

If we warm the solid iron up until the temperature of 1808 K turns to a liquid, when we cool it below that temperature it returns to solid state with the same aspect of the iron.

- A. Is this a physical or chemical process? Explain your answer.
- B. Draw how you would imagine the changes produced in the iron when we warm it up.



#### Connect the terms of the two columns

- A. A pure substance formed by molecules of an atom.
- B. A pure substance, three molecules of a compound.
- C. Four different chemical elements.
- D. A pure substance, four molecules of a simple substance.







3.



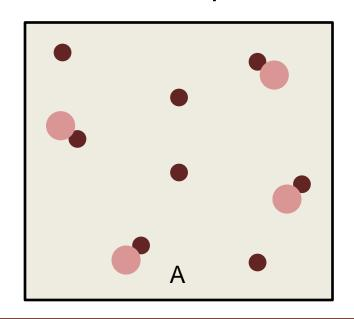
4.

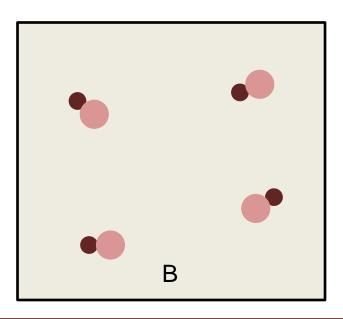


#### Are the following phrases true or false?

- A. Sulphur is a simple substance of yellow colour, therefore, sulfur atoms are yellow.
- B. In a physical change, the molecules disappear and other new ones appear.
- C. In a chemical change the new substances have properties different from the initial substances.
- D. The compounds disappear and give rise to other substances by physical procedures.
- E. An element is just like simple substance.
- F. The water molecules are liquid.

The following drawings represent different gaseous systems. The symbols • and • represent different atoms:

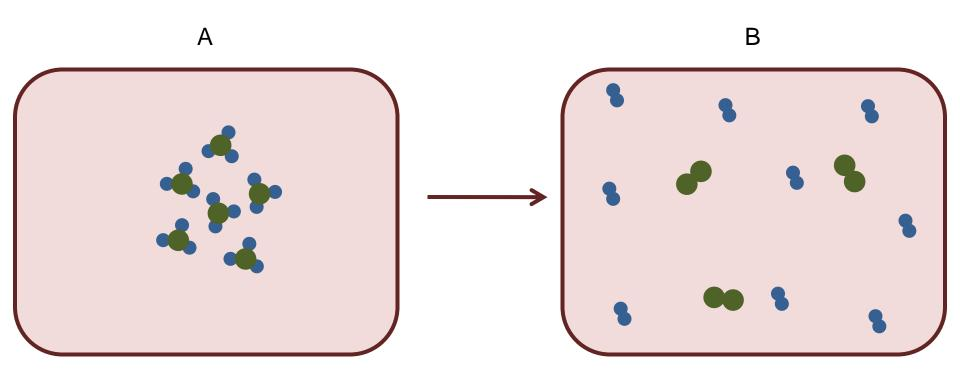




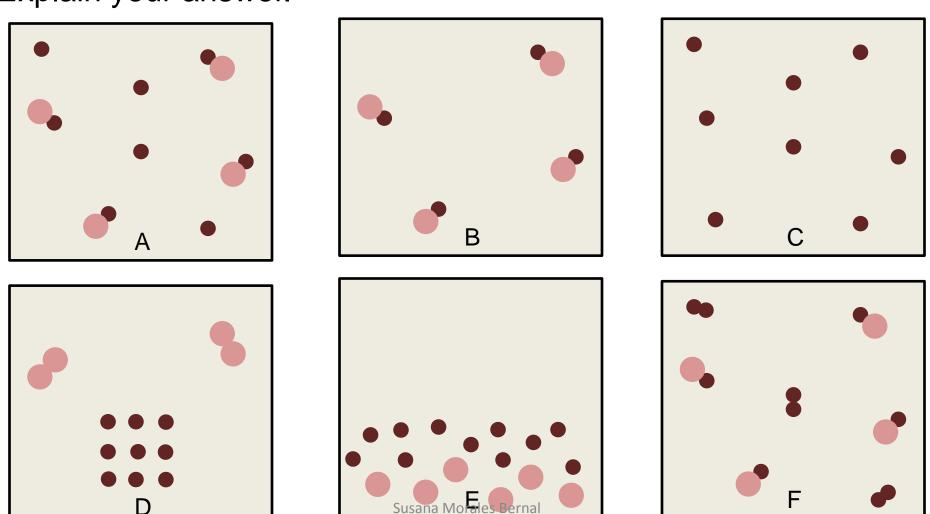
- A. Classify each one of the diagrams as simple substance, compound or mixture. Explain your answer.
- B. If we cool the system A until it turns to liquid, will we obtain one or more substances? Explain the answer. Is it a physical or chemical process? Explain your answer.
- C. If we cool the system B until it turns to liquid, will we obtain one or more substances? Explain the answer. Is it a physical or chemical process? Explain your answer.

  Susana Morales Bernal

The figure A represents the atomic-molecular structure of a system. After warming it up and letting it cool, the resulting system has the atomic-molecular structure indicated in figure B. According to these atomic-molecular diagrams, is it a physical change or a chemical change? Explain your answer.



Classify each one of the diagrams as a simple substance, compound, homogeneous mixture or heterogeneous mixture. Explain your answer.



#### What gas is necessary for combustion to occur?

A.Hydrogen

**B.**Carbon dioxide

C.Helium

D.Oxygen



Answer considering the information of the table.

Gas	Density (g/L)
Oxygen	1,43
Hydrogen	0,09
Carbon dioxide	1,96

If we fill three balloons, one with oxygen, another one with hydrogen and another one with carbon dioxide:

A. Which one will rise more?

B. Which one will rise less?

#### Connect the terms of the two columns

A.Oxygen

B.Hydrogen

C.Carbon dioxide

- 1. This gas becomes cloudy quickly from a dissolution of calcium hidroxide.
- 2. This gas intensifies the flame of something that is burning.
- 3. When this gas makes contact with the oxygen of the air, it explodes and it forms water.

#### Revise your vocabulary. Choose a word and fill the blanks below.

being, atom, simple, physical, compound, electrolysis, disappear, changes, substances, reactions, chemical, simple, does, heating, electrolysis, properties, compound, gives rise, heating, least, molecules, classes, kinetic, supposing, break, forming, properties, concepts, scientists, atoms.

<ul> <li>B. Chemical</li></ul>		
C. The		changes are those in which the substances continue the same ones. Chemical are those in which the that there are at the beginning and in their place new ones appear
<ul> <li>D. Pure substances can be: substances and</li></ul>	C	
E substance is which not disappear and does not give other different ones by		
other different ones by		
F	E.	substance is which not disappear and does not give rise to
G. In a simple substance, all the		other different ones by or
<ul> <li>G. In a simple substance, all the that form their molecules are equal.</li> <li>H. In a compound, the</li></ul>	F.	substance is which disappears and other different ones by
<ul> <li>H. In a compound, the</li></ul>		or
<ol> <li>An element has not, a simple substance has them.</li> <li>Atoms and molecules are that the invent to exp of the substances and molecules have not properties.</li> <li>The molecular theory explains chemical changes molecules when they hit to each other and the resulting atoms</li> </ol>	G.	In a simple substance, all the that form their molecules are equal.
<ul> <li>J. Atoms and molecules are that the invent to exp of the substances and molecules have not properties.</li> <li>K. The molecular theory explains chemical changes molecules when they hit to each other and the resulting atoms</li> </ul>	H.	In a compound, the are formed by at two atom
of the substances and molecules have not properties.  K. The molecular theory explains chemical changes molecules when they hit to each other and the resulting atoms	l.	An element has not, a simple substance has them.
molecules when they hit to each other and the resulting atoms	J.	Atoms and molecules are that the invent to explain the of the substances and molecules have not properties.
· · · · · · · · · · · · · · · · · · ·	K.	The molecular theory explains chemical changes that
· · · · · · · · · · · · · · · · · · ·		, , ,
Susana Morales Bernal		· · · · · · · · · · · · · · · · · · ·
		Susana Morales Bernal

# GLOSSARY

Bubble	Molecular	To cool
Calcium hidroxide	Oxygen	To disappear
Carbon dioxide	Physical	To explode
Chemical	Precipitate	To expose
Combustion	Process	To fill
Composition	Product	To fulfill
Current	Reactant	To hit
Decomposition	Reaction	To imagine
Electrical	Recognition	To intensify
Electrolysis	Symbol	To occur
Element	Sulphur	To oxidize
Equation	Theory	To rise
Flame	Thermal	To shock
Formula	To analyze	To undergo
Helium	To appear	To verify
Hydrogen	To assign	To warm
Hypothesis	To burn	Sign
Kinetic	To classify Susana Morales Bernal	Values